From: <u>careshelpdesk@aemcorp.com</u>

To: Schaff, Elizabeth A.

 Subject:
 HEER - 074797739 - 2022 Submission

 Date:
 Wednesday, March 22, 2023 3:21:02 PM

HEER - 074797739 - 2022 Submission

By elizabeth.schaff@nwtc.edu on 2023-03-22T20:20:54.187Z

Thank you for submitting your HEER annual report and please feel free to log back into the reporting tool if you need to review your submission or download a copy of your report.

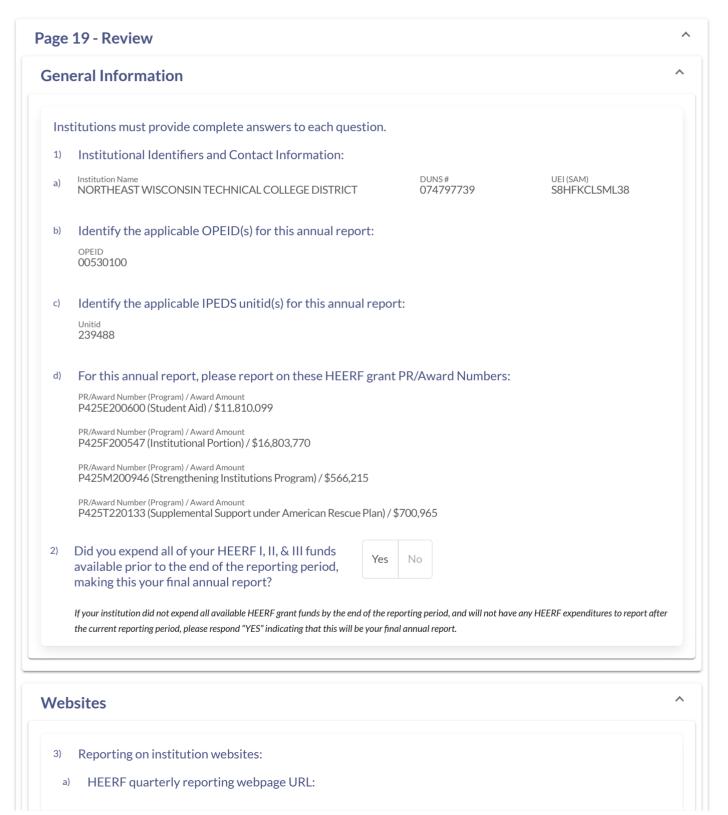


ESF / ESF Reporting / HEER - 074797739 - Year Three - Page 19 - Review

HEER

Recipient Reporting Data Collection - Year Three

Submitted: elizabeth.schaff@nwtc.edu - 3/22/2023, 3:20:54 PM



Quarterly Reporting URL

https://www.nwtc.edu/about-nwtc/news-and-events/covid-19-information-and-resources/us-department-of-education-higher-

b) Student and Institutional Portion Reporting: Provide all active website URLs posted by your campus, or by the institution on behalf of your campus(es), as required by the public posting requirement from the May 13, 2021 notice in the Federal Register² for the student and institutional portion including any active URLs that provide archived information.³

Student and Institutional Portion URL

https://www.nwtc.edu/about-nwtc/news-and-events/covid-19-information-and-resources/us-department-of-education-higher-landscape and the second control of the control of t

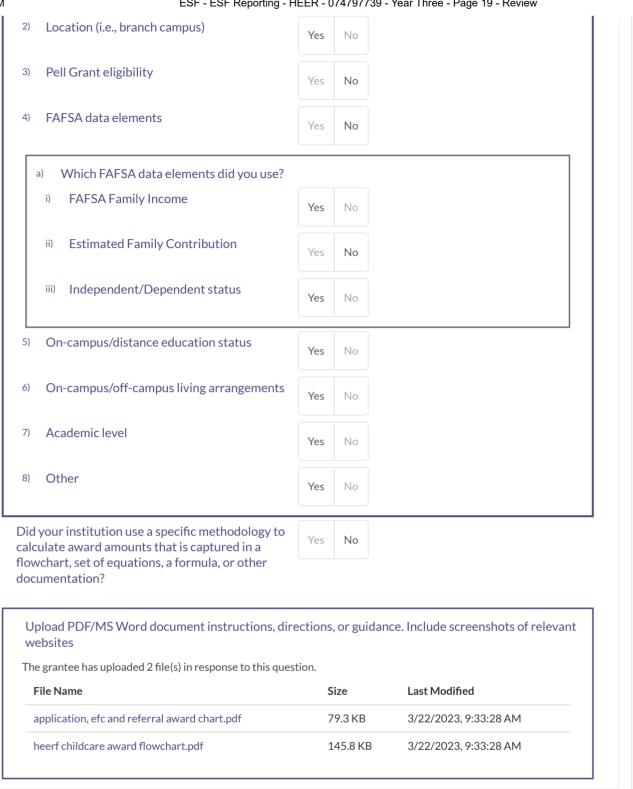
(https://www2.ed.gov/about/offices/list/ope/heerfquarterlyreport2022.pdf)

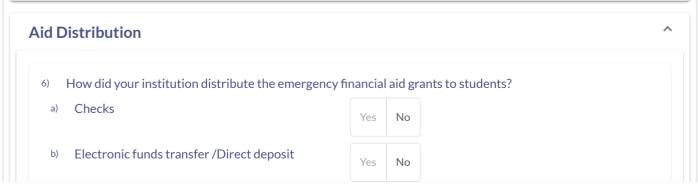
How has HE	ERF helped	d your inst	titution a	and your stude	nts?		
						programs (i.e., programs of andemic-related factors	study listed in our
Strongly disagree	Disagree	Neutral	Agree	Strongly agree	N/A	Unable to Determine	
b) HEERF en	abled my ir	nstitution	to keep	student net pr	ices sin	nilar to pre-pandemic level	S
Strongly disagree	Disagree	Neutral	Agree	Strongly agree	N/A	Unable to Determine	
Strongly disagree d) HEERF en	Disagree	Neutral nstitution	Agree to keep	Strongly agree	N/A	Unable to Determine o were at risk of dropping of	out due to
				direct financia			out due to
Strongly disagree	Disagree	Neutral	Agree	Strongly agree	N/A	Unable to Determine	
ou ong., aloug. oo			to koon	faculty staff o	manla (
e) HEERF en				andemic-relate		ees, and contractors at full s ors	salary levels who
e) HEERF en				* * * * * * * * * * * * * * * * * * * *			salary levels who
e) HEERF en were at ris Strongly disagree f) HEERF en	sk of unem	Neutral nstitution	due to p	Strongly agree	ed fact	ors	

²See https://www.federalregister.gov/d/2021-10196

³Include active landing/portal page(s) for quarterly reporting webpage(s). In addition, report any active quarterly reporting webpage(s) not referenced or linked from landing or portal pages including those that were published prior to quarterly reporting guidance

Aid Determination How did your institution determine which students received emergency financial aid grants to students and how much each student would receive? Please indicate if any of the following strategies were used at least once during the reporting period Did you ask students to apply for funds? Yes No Did you use that application to determine the No amount of a student's emergency financial aid grant? What needs did you prioritize to determine the amount of the student's award? a) Food No Yes b) Housing No Yes Course materials (non-technology) Yes No d) **Technology** Yes No Health care e) Yes No Child care Yes No **Transportation** Yes No Lost income (e.g., Loss of Yes No Employment/Reduced Income) Other i) Yes No Did your application require students to submit No supporting documentation of their needs or difficulty meeting expenses? Did you use any institutional administrative data No (pre-existing data that did not come from a HEERFspecific application form) in determining the amount of funds awarded to students? Which of these student factors did you prioritize in the grant determination process? Enrollment intensity (i.e., full-time/part-time No status, number of credits the student is taking, etc.)





c) Debit cards

Yes No

Payment apps

Yes No

Pother

Yes No

Yes No

Emergency Grants - Guidance

^

7) Did your institution provide any instructions, directions, or guidance to students (e.g., FAQs) about the emergency financial aid grants upon disbursement?



Upload PDF/MS Word document instructions, directions, or guidance. Include screenshots of relevant websites

The grantee has uploaded 4 file(s) in response to this question.

File Name	Size	Last Modified
american rescue funding awarded - apps email.pdf	154.8 KB	3/22/2023, 9:34:59 AM
american rescue funding awarded - efc email.pdf	154.7 KB	3/22/2023, 9:34:59 AM
heerf iii childcare assistance award email.pdf	175.9 KB	3/22/2023, 9:34:59 AM
heerf referrals awarded.pdf	177.1 KB	3/22/2023, 9:34:59 AM

Emergency Grants - Counts, Student, and Institution Funds

^

- What percentage of students received emergency grants and how much did students receive in emergency grants by fund type and student type?
 - Note: Institutions must provide complete answers to each question.
- a) Complete the following table:

When IPEDS definitions apply (categories labeled with "(IPEDS categories)" in the form), use the same category for each student that is used to report to IPEDS. For the second and third annual HEERF reports (reporting on calendar years 2021 and 2022 in early 2022 and early 2023 respectively), if a student is not reported to IPEDS, for example because they are not enrolled for credit in courses that could lead to an award, then report that student under "Students not categorized in IPEDS." In the fourth, and fifth annual HEERF reports "Students not categorized in IPEDS" will no longer be an option in the form and institutions will need to track all of their students (regardless of if they would be included in IPEDS enrollment counts) and categorize them using the IPEDS classification methodology

Emergency Financial Aid Grants Awarded to Students: Report only disbursements related to Emergency Financial Aid Grants including using those grants to satisfy outstanding accounts. Any disbursements unrelated to Emergency Financial Aid Grants should not be included in the reported expenditures

	Undergraduate ₆ full-time ₈ Pell grant recipients ₉	Undergraduate ₆ full-time ₈ Non- Pell grant recipients ₁₀	Undergraduate ₆ part-time Pell grant recipients	Undergraduate ₆ part-time Non- Pell grant recipients	Graduate full-time recipients	Graduate part-time recipients	Other ₇
--	--	--	--	---	-------------------------------------	-------------------------------------	--------------------

	Undergraduate ₆ full-time ₈ Pell grant recipients ₉	Undergraduate ₆ full-time ₈ Non- Pell grant recipients ₁₀	Undergraduate ₆ part-time Pell grant recipients	Undergraduate ₆ part-time Non- Pell grant recipients	Graduate full-time recipients	Graduate part-time recipients	Other ₇
Number of Students How many students were enrolled? (unduplicated count for the reporting period)	Number 1,272	Number 2,412	Number 1,315	Number 12,079	Number 0	Number O	Number O
Number of HEERF Student Recipients - Emergency Grants to Students (unduplicated) How many students received HEERF emergency financial aid grants? (unduplicated across all HEERF sections)	Number 1,087	Number 653	Number 1,174	Number 1,130	Number 0	Number O	Number 0
HEERF (a)(1) Student Aid Portion Amount Disbursed What was the amount disbursed directly to students as Emergency Financial Aid Grants?	Amount \$ 1,211,700.00	Amount \$ 605,100.00	Amount \$ 1,718,500.00	Amount \$ 1,182,500.00	Amount \$ 0.00	Amount \$ 0.00	Amount \$ 0.00
HEERF (a)(1) Student Aid Portion Amount Disbursed What was the amount of Emergency Financial Aid Grants applied to satisfy	Amount \$ 0.00	Amount \$ 0.00	Amount \$0.00	Amount \$ 0.00	Amount \$ 0.00	Amount \$ 0.00	Amount \$0.00

	Undergraduate ₆ full-time ₈ Pell grant recipients ₉	Undergraduate ₆ full-time ₈ Non- Pell grant recipients ₁₀	Undergraduate ₆ part-time Pell grant recipients	Undergraduate ₆ part-time Non- Pell grant recipients	Graduate full-time recipients	Graduate part-time recipients	Other ₇
student's outstanding account balance upon receiving affirmative written consent from students to do so? If funds were not used for this purpose, report \$0. Include only amounts that benefited students who directly received Emergency Financial Aid Grants.							
HEERF (a)(1) Institutional Portion Amount Disbursed What was the amount disbursed directly to students as Emergency Financial Aid Grants?	Amount \$ 0.00	Amount \$ 0.00	Amount \$ 0.00	Amount \$ 0.00	Amount \$ 0.00	Amount \$ 0.00	Amount \$ 0.00
HEERF (a)(1) Institutional Portion Amount Disbursed What was the amount of Emergency Financial Aid Grants applied to satisfy student's outstanding account balances upon	Amount \$ 0.00	Amount \$ 0.00	Amount \$0.00	Amount \$ 0.00	Amount \$ 0.00	Amount \$ 0.00	Amount \$ 0.00

	Undergraduate ₆ full-time ₈ Pell grant recipients ₉	Undergraduate ₆ full-time ₈ Non- Pell grant recipients ₁₀	Undergraduate ₆ part-time Pell grant recipients	Undergraduate ₆ part-time Non- Pell grant recipients	Graduate full-time recipients	Graduate part-time recipients	Other
receiving							
affirmative							
written							
consent from							
students to							
do so? If							
funds were							
not used for							
this purpose,							
report \$0.							
Include only							
amounts that							
benefited							
students who							
directly							
received							
Emergency							
Financial Aid							
Grants.							
If funds were used							
to discharge							
account balances							
as lost revenue							
using institutional							
funds without							
affirmative written							
consent, do not							
report here, report							
in 9b as unpaid							
student accounts							
receivable or other							
student account							
debts.							

 $^{^6\}mathrm{For}$ students in both undergraduate and graduate categories, classify as a graduate student.

Emergency Grants - (a)(2), (a)(3), and (a)(4) Funds

What percentage of students received emergency grants and how much did students receive in emergency grants by fund type and student type?

Note: Institutions must provide complete answers to each question.

a) Complete the following table:

When IPEDS definitions apply (categories labeled with "(IPEDS categories)" in the form), use the same category for each student that is used to report to IPEDS. For the second and third annual HEERF reports (reporting on calendar years 2021 and 2022 in early 2022 and early 2023 respectively), if a

⁷Students that are not considered undergraduate or graduate students, for example, non-credit students.

 $^{^8\}mathrm{For}$ students who had multiple enrollment intensities, classify as full-time.

⁹Designate the student as a Pell grant recipient if the student was a Pell grant recipient at any time within the applicable reporting period.

¹⁰Includes non-FAFSA filers.

student is not reported to IPEDS, for example because they are not enrolled for credit in courses that could lead to an award, then report that student under "Students not categorized in IPEDS." In the fourth, and fifth annual HEERF reports "Students not categorized in IPEDS" will no longer be an option in the form and institutions will need to track all of their students (regardless of if they would be included in IPEDS enrollment counts) and categorize them using the IPEDS classification methodology

Emergency Financial Aid Grants Awarded to Students: Report only disbursements related to Emergency Financial Aid Grants including using those grants to satisfy outstanding accounts. Any disbursements unrelated to Emergency Financial Aid Grants should not be included in the reported expenditures

	Undergraduate ₆ full-time ₈ Pell grant recipients ₉	Undergraduate ₆ full-time ₈ Non- Pell grant recipients ₁₀	Undergraduate ₆ part-time Pell grant recipients	Undergraduate ₆ part-time Non- Pell grant recipients	Graduate full-time recipients	Graduate part-time recipients	Other ₇	Te
HEERF (a)(2) Amount Disbursed (HBCUs, TCCUs, MSIs, and SIP) What was the amount disbursed directly to students as Emergency Financial Aid Grants? If funds were not used for this purpose, report \$0.	Amount \$ 0.00	Amount \$ 0.00	Amount \$ 0.00	Amount \$ 0.00	Amount \$ 0.00	Amount \$ 0.00	Amount \$ 0.00	To: \$C
HEERF (a)(2) Amount Disbursed (HBCUs, TCCUs, MSIs, and SIP) What was the amount of Emergency Financial Aid Grants applied to satisfy student's outstanding account balances upon receiving affirmative written consent from students to do so? If	Amount \$ 0.00	Amount \$ 0.00	Amount \$0.00	Amount \$ 0.00	Amount \$0.00	Amount \$0.00	Amount \$0.00	To \$C

	Undergraduate ₆ full-time ₈ Pell grant recipients ₉	Undergraduate ₆ full-time ₈ Non- Pell grant recipients ₁₀	Undergraduate ₆ part-time Pell grant recipients	Undergraduate ₆ part-time Non- Pell grant recipients	Graduate full-time recipients	Graduate part-time recipients	Other ₇	1
funds were not used for this purpose, report \$0. Include only amounts that benefited students who directly received Emergency Financial Aid Grants. If funds were used to discharge account balances as lost revenue using institutional funds without affirmative written consent, do not report here, report in 9b as unpaid student accounts receivable or other student account debts.								
HEERF (a)(3) Amount Disbursed (FIPSE,SAIHE, & SSARP) ¹³ What was the amount disbursed directly to students as Emergency Financial Aid Grants? If funds were not used for this purpose, report \$0.	Amount \$ 0.00	Amount \$ 0.00	Amount \$0.00	Amount \$ 0.00	Amount \$ 0.00	Amount \$0.00	Amount \$ 0.00	7 4

			. •					_
	Undergraduate ₆ full-time ₈ Pell grant recipients ₉	Undergraduate ₆ full-time ₈ Non- Pell grant recipients ₁₀	Undergraduate ₆ part-time Pell grant recipients	Undergraduate ₆ part-time Non- Pell grant recipients	Graduate full-time recipients	Graduate part-time recipients	Other ₇	
HEERF (a)(3)	Amount	Amount	Amount	Amount	Amount	Amount	Amount	
mount	\$ 0.00	\$ 0.00	\$0.00	\$ 0.00	\$ 0.00	\$0.00	\$0.00	
Disbursed FIPSE,SAIHE,								
SSARP) ¹³								
What was								
the amount								
of								
Emergency								
inancial								
Aid Grants								
applied to								
satisfy								
student's outstanding								
_								
account palances								
ipon								
eceiving								
ffirmative								
vritten								
onsent								
rom								
tudents to								
do so?								
f funds								
were not								
used for								
his								
ourpose,								
eport \$0. nclude								
only								
amounts								
hat								
penefited								
students								
vho								
lirectly								
eceived								
mergency								
inancial								
Aid Grants.								
f funds were used to								
isea to Iischarge								
iccount								
alances as lost								
evenue using								
nstitutional								
inadan dele								
funds without affirmative								

	Undergraduate ₆ full-time ₈ Pell grant recipients ₉	Undergraduate ₆ full-time ₈ Non- Pell grant recipients ₁₀	Undergraduate ₆ part-time Pell grant recipients	Undergraduate ₆ part-time Non- Pell grant recipients	Graduate full-time recipients	Graduate part-time recipients	Other ₇	T
do not report								
here, report in 9b								
as unpaid								
student accounts								
receivable or								
other student								
account debts.								

⁶For students in both undergraduate and graduate categories, classify as a graduate student.

Emergency Grants - Min/Max, Calculated Totals, and Averages

^

What percentage of students received emergency grants and how much did students receive in emergency grants by fund type and student type?

Note: Institutions must provide complete answers to each question.

a) Complete the following table:

When IPEDS definitions apply (categories labeled with "(IPEDS categories)" in the form), use the same category for each student that is used to report to IPEDS. For the second and third annual HEERF reports (reporting on calendar years 2021 and 2022 in early 2022 and early 2023 respectively), if a student is not reported to IPEDS, for example because they are not enrolled for credit in courses that could lead to an award, then report that student under "Students not categorized in IPEDS." In the third, fourth, and fifth annual HEERF reports "Students not categorized in IPEDS" will no longer be an option in the form and institutions will need to track all of their students (regardless of if they would be included in IPEDS enrollment counts) and categorize them using the IPEDS classification methodology

Emergency Financial Aid Grants Awarded to Students: Report only disbursements related to Emergency Financial Aid Grants including using those grants to satisfy outstanding accounts. Any disbursements unrelated to Emergency Financial Aid Grants should not be included in the reported expenditures

	Undergraduate ₆ full-time ₈ Pell grant recipients ₉	Undergraduate ₆ full-time ₈ Non- Pell grant recipients ₁₀	Undergraduate ₆ part-time Pell grant recipients	Undergraduate ₆ part-time Non- Pell grant recipients	Graduate full-time recipients	Graduate part-time recipients	Other ₇	Тс
Minimum and maximum award Minimum (non-zero amount) combined (combined across HEERF funds)	Amount \$ 100.00	Amount \$ 100.00	Amount \$ 100.00	Amount \$ 100.00	Amount \$ 0.00	Amount \$ 0.00	Amount \$ 0.00	Over \$10

⁷Students that are not considered undergraduate or graduate students, for example, non-credit students.

⁸For students who had multiple enrollment intensities, classify as full-time.

⁹Designate the student as a Pell grant recipient if the student was a Pell grant recipient at any time within the applicable reporting period.

¹⁰Includes non-FAFSA filers.

¹³Do NOT include funds from the Institutional Resilience and Expanded Postsecondary Opportunity (IREPO) funds as part of this annual performance report.

	Undergraduate ₆ full-time ₈ Pell grant recipients ₉	Undergraduate ₆ full-time ₈ Non- Pell grant recipients ₁₀	Undergraduate ₆ part-time Pell grant recipients	Undergraduate ₆ part-time Non- Pell grant recipients	Graduate full-time recipients	Graduate part-time recipients	Other ₇	То
amount awarded to any one student who received any HEERF funds.								
Minimum and maximum award Maximum combined (combined across HEERF funds) amount awarded to any one student who received any HEERF funds.		Amount \$ 11,000.00	Amount \$ 11,000.00	Amount \$ 11,000.00	Amount \$ 0.00	Amount \$ 0.00	Amount \$ 0.00	Ove \$1:
HEERF Amount of Grants Disbursed What was the amount of grants disbursed to students through all HEERF funds?	Amount \$1.211,700.00	Amount \$605,100.00	Amount \$1.718.500.00	Amount \$1,182,500.00	Amount \$0.00	Amount \$0.00	Amount \$0.00	Tota \$4,
Average HEERF Amount Awarded Among students who received HEERF emergency financial aid grants, what was	Amount \$1,114.72	Amount \$926.65	Amount \$1,463.80	Amount \$1,046.46	Amount	Amount	Amount	Tota \$1,

	Undergraduate ₆ full-time ₈ Pell grant recipients ₉	Undergraduate ₆ full-time ₈ Non- Pell grant recipients ₁₀	Undergraduate ₆ part-time Pell grant recipients	Undergraduate ₆ part-time Non- Pell grant recipients	Graduate full-time recipients	Graduate part-time recipients	Other ₇	Тс
the average award amount per student?								

⁶For students in both undergraduate and graduate categories, classify as a graduate student.

Emergency Grants - Title IV

What percentage of students received emergency grants and how much did students receive in emergency grants by fund type and student type?

Note: Institutions must provide complete answers to each question.

b) Among the students enrolled in your institution, how many were NOT Title IV eligible throughout their enrollment during the reporting period? Enrolled Students Not Eligible 11.665

Based on the Department's Final Regulations issued on May 14, 2021 (86 FR 26608, available at https://www.federalregister.gov/d/2021-10190), students are not required to be eligible for Title IV student financial aid in order to receive HEERF emergency financial aid grants. Title IV eligibility for this question is based on the number of students for whom the institution has received an Institutional Student Information Record (ISIR) plus the number of students who completed any alternative form developed by the institution. In reporting these data, students should be classified as Title IV eligible if they were determined to be Title IV eligible at any point during the reporting period.

- i) The percentage of students enrolled in your institution who were NOT Title IV eligible throughout their enrollment during the reporting period is Percentage of Enrolled Students Not Eligible 68.30%
- c) Among students who received emergency financial aid grants, how many were NOT Title IV eligible throughout their enrollment during the reporting period?

 Students Not Eligible Who Received Grants
 632
 - i) The percentage of students who received emergency financial aid grants who were not Title IV eligible throughout their enrollment during the reporting period is Percentage of Students Not Eligible Who Received Grants 15.63%

Emergency Grants - Race/Ethnicity

⁷Students that are not considered undergraduate or graduate students, for example, non-credit students.

⁸For students who had multiple enrollment intensities, classify as full-time.

⁹Designate the student as a Pell grant recipient if the student was a Pell grant recipient at any time within the applicable reporting period.

¹⁰Includes non-FAFSA filers.

What percentage of students received emergency grants and how much did students receive in emergency grants by fund type and student type?

Note: Institutions must provide complete answers to each question.

d) What number of students were enrolled, what number received emergency grants, and how much grant aid did the students receive by IPEDS race/ethnicity categories?

Race/Ethnicity (IPEDS categories)	Enrolled student count (unduplicated)	Number of students who received at least one Emergency Financial Aid Grant (unduplicated)	What was the total amount of Emergency Financial Aid Grants disbursed to students through all HEERF funds?	Average HEERF Amount Awarded
American Indian or Alaska	Count	Number	Amount	Amount
Native	564	190	\$ 267,800.00	\$1,409.47
Asian	Count	Number	Amount	Amount
	543	211	\$ 246,700.00	\$1,169.19
Black or African American	Count	Number	Amount	Amount
	564	247	\$ 332,100.00	\$1,344.53
Hispanic/Latino	Count	Number	Amount	Amount
	1,619	578	\$ 707,400.00	\$1,223.88
Native Hawaiian or Other	Count	Number	Amount	Amount
Pacific Islander	15	1	\$ 500.00	\$500.00
White	Count	Number	Amount	Amount
	13,442	2,648	\$ 2,950,400.00	\$1,114.20
Two or more races	Count	Number	Amount	Amount
	315	165	\$ 189,700.00	\$1,149.70
Race/ethnicity unknown	Count	Number	Amount	Amount
	16	4	\$ 3,600.00	\$900.00
Nonresident alien	Count O	Number O	Amount \$0.00	Amount
Students not categorized in IPEDS	Count O	Number O	Amount \$0.00	Amount

Emergency Grants - Gender and Age

^

What percentage of students received emergency grants and how much did students receive in emergency grants by fund type and student type?

Note: Institutions must provide complete answers to each question.

e) What number of students were enrolled, what number received emergency grants, and how much grant aid did the students receive by IPEDS gender categories?

Gender/Age (IPEDS categories)	Enrolled student count (unduplicated)	Number of students who received at least one Emergency Financial Aid Grant (unduplicated)	What was the total amount of grants disbursed to students through all HEERF funds?	Average HEERF Amount Awarded
Men	Count	Number	Amount	Amount
	8,345	1,300	\$ 1,357,400.00	\$1,044.15
Women	Count	Number	Amount	Amount
	8,733	2,744	\$ 3,340,800.00	\$1,217.49
Students not categorized in IPEDS	Count 0	Number O	Amount \$ 0.00	Λ

f) What number of students were enrolled, what number received emergency grants and how much grant aid did the students receive by IPEDS age categories?

Institutions should follow IPEDS Fall enrollment guidelines (https://nces.ed.gov/ipeds/use-the-data/survey-components/8/fall-enrollment) for when to capture a student's age. For example, institutions operating on a traditional academic year calendar (semester, trimester, quarter, or 4-1-4) report Fall enrollment as of the institution's official fall reporting date or October 15. Institutions operating on a calendar that differs by program or that enrolls students on a continuous basis (referred to as program reporters) report Fall enrollment as students enrolled any time during the period August 1 and October 31.

Ages 25 and older	Count 5,265	Number 2,025	Amount \$ 2,119,600.00	Amount \$1,046.72
Ages 24 and younger	Count 11,811	Number 2,019	Amount \$ 2,578,600.00	Amount \$1,277.17
Age not available in administrative records (e.g., IPEDS, FAFSA, etc.)	Count 2	Number O	Amount \$ 0.00	<u>Amount</u>

Institutional Expenditures

9) Institutional expenditures

a) Provide the total amount of HEERF funds expended during the reporting period on each of the following categories:

Providing additional Emergency Financial Aid Grants to students.

\$0.00	Amount in (a)(3) dollars, if applicable \$0.00
	11-
	nding account balances for costs such
Amount in (a)(2) dollars, if applicable \$0.00	Amount in (a)(3) dollars, if applicable \$0.00
ies and administrative costs charge	ed on the grants.
Amount in (a)(2) dollars, if applicable \$19,423.93	Amount in (a)(3) dollars, if applicable \$ 0.00
ng additional technology hardware d cost of technology fees.	to students, such as laptops or
Amount in (a)(2) dollars, if applicable $$64,660.23$	Amount in (a)(3) dollars, if applicable \$ 0.00
	//
costs of high-speed internet to stud	dents or faculty to transition to an
Amount in (a)(2) dollars, if applicable $$0.00$	Amount in (a)(3) dollars, if applicable $$0.00$
g housing costs to reduce housing o	ng travel expenses for students who
A manufactor (a)(2) dellare if applicable	Amount in (a)(3) dollars, if applicable
Amount in (a)(2) dollars, if applicable \$ 0.00	\$ 0.00
	cies and administrative costs charge Amount in (a)(2) dollars, if applicable \$0.00 cies and administrative costs charge Amount in (a)(2) dollars, if applicable \$19,423.93 and additional technology hardware ed cost of technology fees. Amount in (a)(2) dollars, if applicable \$64,660.23 costs of high-speed internet to stud Amount in (a)(2) dollars, if applicable \$0.00 amount in (a)(2) dollars, if applicable \$0.00

Subsidizing food service to reduce density in eating facilities, to provide pre-packaged meals, or to add hours to food service operations to accommodate social distancing.

Amount in (a)(1) institutional dollars \$ 0.00	Amount in (a)(2) dollars, if applicable \$ 0.00	Amount in (a)(3) dollars, if applicable $\$~0.00$
Explanatory Notes		
	additional class sections to enable so	
Amount in (a)(1) institutional dollars 5 0.00	Amount in (a)(2) dollars, if applicable \$ 0.00	Amount in (a)(3) dollars, if applicable $$0.00$
Explanatory Notes		
The Consolidated Appropriations Act, uses of funds for IHEs that received fur that received HEERF (a)(2) grant funds preventing, preparing for, and respond	and Real Property Projects. 2022 (P.L. 117-103), signed into law by President Ends under the HEERF (a)(2) programs (ALN 84.425) is now may expend them on the acquisition of real pring to the coronavirus. Before commencing any rences, grantees must receive approval for the project from	; T84.425K; 84.425L; 84.425M). Specifically, IHEs operty, renovations, or construction related to evations, construction, or real property projects in the Department.
Amount in (a)(2) dollars, if applicable 0.00 Purchasing, leasing, or rent	construction, renovation, and real property projects	ent and supplies (such as laboratory
Amount in (a)(2) dollars, if applicable \$0.00 Purchasing, leasing, or rentequipment or computers) t	ting additional instructional equipme	ent and supplies (such as laboratory aring equipment or supplies during a
Amount in (a)(2) dollars, if applicable 0.00 Purchasing, leasing, or rent equipment or computers) to single class period and to p Amount in (a)(1) institutional dollars	ting additional instructional equipme to reduce the number of students sha rovide time for disinfection betweer Amount in (a)(2) dollars, if applicable	ent and supplies (such as laboratory aring equipment or supplies during a n uses. Amount in (a)(3) dollars, if applicable \$ 0.00
Amount in (a)(2) dollars, if applicable 0.00 Purchasing, leasing, or rent equipment or computers) to single class period and to post and	ting additional instructional equipme to reduce the number of students sha rovide time for disinfection between Amount in (a)(2) dollars, if applicable \$ 0.00	ent and supplies (such as laboratory aring equipment or supplies during an uses. Amount in (a)(3) dollars, if applicable \$0.00
Amount in (a)(2) dollars, if applicable 0.00 Purchasing, leasing, or rent equipment or computers) to single class period and to post and	ting additional instructional equipme to reduce the number of students sha rovide time for disinfection between Amount in (a)(2) dollars, if applicable \$ 0.00	ent and supplies (such as laboratory aring equipment or supplies during a n uses. Amount in (a)(3) dollars, if applicable \$ 0.00
Amount in (a)(2) dollars, if applicable 0.00 Purchasing, leasing, or rent equipment or computers) to single class period and to power of the period and the pe	ting additional instructional equipment or reduce the number of students sharovide time for disinfection between Amount in (a)(2) dollars, if applicable \$0.00	ent and supplies (such as laboratory aring equipment or supplies during an uses. Amount in (a)(3) dollars, if applicable \$0.00 Aying additional funds to staff who ares. Amount in (a)(3) dollars, if applicable
Amount in (a)(2) dollars, if applicable 0.00 Purchasing, leasing, or rent equipment or computers) to single class period and to post and	ting additional instructional equipment or reduce the number of students sharovide time for disinfection between Amount in (a)(2) dollars, if applicable \$0.00	ent and supplies (such as laboratory aring equipment or supplies during an uses. Amount in (a)(3) dollars, if applicable \$0.00 Anying additional funds to staff who ares. Amount in (a)(3) dollars, if applicable \$1.699.35

Implementing evidence-based practices to monitor and suppress coronavirus in accordance with public health guidelines.

Include campus safety and operations activities here. To the extent that campus safety and operations were not evidence-based, describe those activities in the explanatory notes field.

Amount in (a)(1) institutional dollars \$417.772.67

Amount in (a)(2) dollars, if applicable \$0.00

Amount in (a)(3) dollars, if applicable

\$ 18,220.61

Explanatory Notes

Conducting direct outreach to financial aid applicants about the opportunity to receive a financial aid adjustment due to the recent unemployment of a family member or independent student, or other circumstances, described in section 479A of the Higher Education Act of 1965.

Amount in (a)(1) institutional dollars \$ 2,660.19

Amount in (a)(2) dollars, if applicable \$0.00

Amount in (a)(3) dollars, if applicable

\$ 0.00

Explanatory Notes

Replacing lost revenue from all sources.

Please see the Department's HEERF Lost Revenue FAQs (March 19, 2021) for more information regarding what may be appropriately included in an estimate of lost revenue.

Amount in (a)(1) institutional dollars \$ 3.208.976.00

08,976.00 \$0.00

Amount in (a)(2) dollars, if applicable

Amount in (a)(3) dollars, if applicable

\$0.00

Explanatory Notes

Other Uses of (a)(1) Institutional Portion funds.

Amount in (a)(1) institutional dollars \$211,385.05

Explanatory Notes

Support to transition non-enrolling students.

Other uses of (a)(2) or (a)(3) funds, if applicable.

Amount in (a)(2) dollars, if applicable

\$ 0.00

Amount in (a)(3) dollars, if applicable

\$ 0.00

Explanatory Notes

Annual Institutional Expenditures for each Program

Amount in (a)(1) institutional dollars \$5,429,765.00

Amount in (a)(2) dollars, if applicable \$84,084.16

Amount in (a)(3) dollars, if applicable

\$167,969.96

Total of Institutional Annual Expenditures

Amount in all institutional dollars \$5.681.819.12

Lost Revenue

Estimate how much of the lost revenue reported above came from revenue lost from each of the following

These categories are the categories described in Question 3 of the HEERF Lost Revenue FAQs (March 19, 2021, available at https://www2.ed.gov/about/offices/list/ope/heerflostrevenuefaqs.pdf).

Academic Resources

Estimated Amount \$0.00

Unpaid student accounts receivable or other student account debts (including tuition, fees, and institutional

Estimated Amount \$0.00

charges)

Room and board

Estimated Amount \$0.00

Enrollment declines, including reduced tuition, fees, and institutional

Estimated Amount \$2,689,500.00

charges

Supported research

Estimated Amount \$ 0.00

Summer terms and camps

Estimated Amount

\$0.00

Auxiliary services sources

Estimated Amount

\$0.00

Cancelled ancillary events

Estimated Amount \$0.00

Disruption of food

service

Estimated Amount \$0.00

Dormitory services

Estimated Amount \$0.00

Childcare services

Estimated Amount \$0.00

Use of facilities or venues, including external events such as weddings, receptions, or conferences (other than facilities associated with sectarian instruction or religious worship)

Estimated Amount \$0.00

Bookstore revenue

Estimated Amount \$519,476.00

Parking revenue

Estimated Amount

\$ 0.00

Lease revenue Estimated Amount

Total (a)(2) lost revenue

\$0.00

Royalties

Estimated Amount

\$0.00

Other operating revenue

Estimated Amount \$ 0.00

Total (a)(1) lost revenue

funds

\$3,208,976.00

\$0.00

funds

Total (a)(3) lost revenue

funds

\$0.00

TOTAL LOST REVENUE

HEERF

\$3,208,976.00

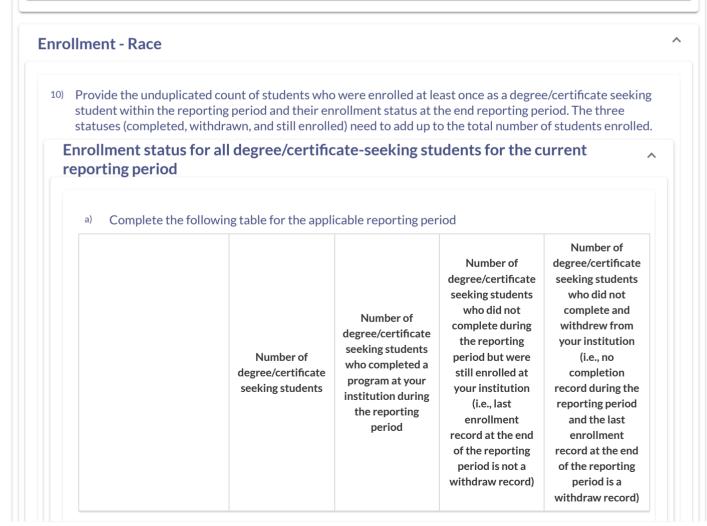
Estimated amounts need to sum to amounts reported in 9a

Briefly describe the "other operating revenue" reported above:

Brief description

Provide the unduplicated coustudent within the reporting statuses (completed, withdraterollment status for all reporting period a) Complete the followin	period and their en lwn, and still enrolle degree/certific	rollment status at th d) need to add up to ate-seeking stu	ne end reporting per the total number o dents for the cu	riod. The three f students enrolled
	Number of degree/certificate seeking students	Number of degree/certificate seeking students who completed a program at your institution during the reporting period	Number of degree/certificate seeking students who did not complete during the reporting period but were still enrolled at your institution (i.e., last enrollment record at the end of the reporting period is not a withdraw record)	Number of degree/certificate seeking students who did not complete and withdrew from your institution (i.e., no completion record during the reporting period and the last enrollment record at the end of the reporting period is a withdraw record)
Academic level UNDERGRADUATE STUDENTS For students in both undergraduate and graduate categories, classify as a graduate student	Number	Number	Number	Number
	9,259	1,860	4,401	2,998
Academic level GRADUATE STUDENTS For students in both undergraduate and graduate categories, classify as a graduate student	Number	Number	Number	Number
	O	O	O	O
Pell grant status (undergraduates only) PELL GRANT RECIPIENTS Designate the student as a Pell grant recipient if the student was a Pell grant recipient at any time	Number	Number	Number	Number
	2,487	411	1,483	593

within the applicable reporting period				
Pell grant status (undergraduates only) NON-PELL GRANT RECIPIENTS Designate the student as a Pell grant recipient if the student was a Pell grant recipient at any time within the applicable reporting period	Number	Number	Number	Number
	6,772	1,449	2,918	2,405
Enrollment intensity PART-TIME For students who had multiple enrollment intensities, classify as full-time	Number	Number	Number	Number
	6,093	1,115	2,449	2,529
Enrollment intensity FULL-TIME For students who had multiple enrollment intensities, classify as full-time	Number	Number	Number	Number
	3,166	745	1,952	469



	'	j 0		
Race/ethnicity (IPEDS categories) AMERICAN INDIAN OR ALASKA NATIVE	Number	Number	Number	Number
	316	36	130	150
Race/ethnicity (IPEDS categories) ASIAN	Number	Number	Number	Number
	371	59	195	117
Race/ethnicity (IPEDS categories) BLACK OR AFRICAN AMERICAN	Number	Number	Number	Number
	357	35	179	143
Race/ethnicity (IPEDS categories) HISPANIC/LATINO	Number	Number	Number	Number
	963	151	531	281
Race/ethnicity (IPEDS categories) NATIVE HAWAIIAN OR OTHER PACIFIC ISLANDER	Number	Number	Number	Number
	8	O	4	4
Race/ethnicity (IPEDS categories) WHITE	Number	Number	Number	Number
	6,986	1,527	3,250	2,209
Race/ethnicity (IPEDS categories) TWO OR MORE RACES	Number	Number	Number	Number
	251	51	108	92
Race/ethnicity (IPEDS categories) RACE/ETHNICITY UNKNOWN	Number	Number	Number	Number
	7	1	4	2
Race/ethnicity (IPEDS categories) NONRESIDENT ALIEN	Number	Number	Number	Number
	0	O	O	O

Enrollment - Gender/Age

10) Provide the unduplicated count of students who were enrolled at least once as a degree/certificate seeking student within the reporting period and their enrollment status at the end reporting period. The three statuses (completed, withdrawn, and still enrolled) need to add up to the total number of students enrolled.

Enrollment status for all degree/certificate-seeking students for the current reporting period

	Number of degree/certificate seeking students	Number of degree/certificate seeking students who completed a program at your institution during the reporting period	Number of degree/certificate seeking students who did not complete during the reporting period but were still enrolled at your institution (i.e., last enrollment record at the end of the reporting period is not a withdraw record)	Number of degree/certificate seeking students who did not complete and withdrew from your institution (i.e., no completion record during the reporting period and the last enrollment record at the end of the reporting period is a withdraw record)
Gender (IPEDS categories) WOMEN	Number	Number	Number	Number
	5,543	1,668	2,151	1,724
Gender (IPEDS categories) MEN	Number	Number	Number	Number
	3,716	954	1,487	1,275
Age (IPEDS categories) AGES 25 AND OLDER	Number	Number	Number	Number
	3,360	750	1,609	1,001
Age (IPEDS categories) AGES 24 AND YOUNGER	Number	Number	Number	Number
	5,898	1,110	2,792	1,996
Age (IPEDS categories) AGE NOT AVAILABLE IN ADMINISTRATIVE	Number	Number	Number	Number
	1	O	1	O

FTE Positions

11) Provide the number of full-time equivalent (FTE) positions as of the listed reporting dates by IPEDS categories. (The number of FTE positions includes all staff regardless of whether the position is funded by Federal, State, local, or other funds—including instructional and non-instructional staff and contractors—and equals the sum of the number of full-time positions plus the full-time equivalent of the number of part-time positions).

Instructional Staff

RECORDS (E.G., IPEDS, FAFSA,

ETC.)

An occupational category that is comprised of staff who are either: 1) Primarily Instruction or 2) Instruction combined with research and/or public service. The intent of the Instructional Staff category is to include all individuals whose primary occupation includes instruction at the institution.

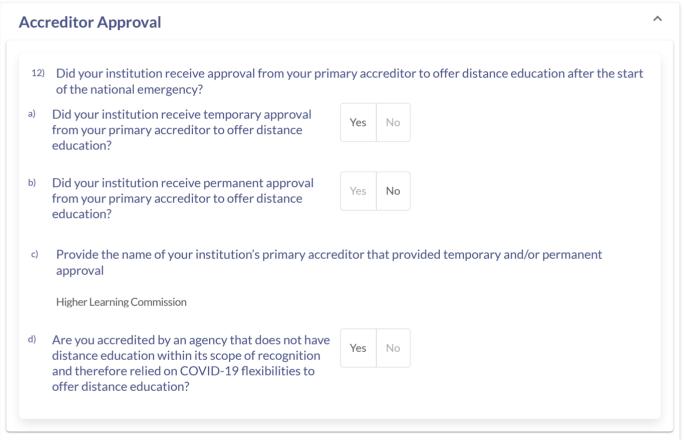
Full-time equivalent (FTE) positions as of November 1, 2022

256.25

Non-Instructional Staff

Full-time equivalent (FTE) positions as of November 1, 2022

412.95



Website Policies | API Documentation | Glossary | About the Data | Grantee Help | Data Download

ED.gov